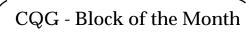
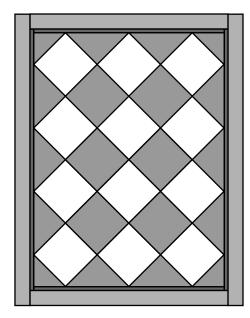
Sampler Quilt - 12 blocks

Note: White squares indicate pieced blocks.





On Point

Finished size: 61" x 78"

3 yards Focus fabric for borders and block piecing 3/4 yard each of 3-5 fabrics for block piecing 3 yards setting 2-1/4 yards for inner border 5 yards backing 1 yard binding

Cutting:


Borders: Cut 4 (4-1/2" x 2-1/2 yards).

Note: Cut borders before beginning block piecing.

Setting:

Setting squares: Cut 6 (12-1/2") squares.

Large triangles: Cut 3 (18-1/4") squares, cut diagonally twice. Small triangles: Cut 2 (9-3/8") squares, cut diagonally once.



Square Set

Finished size: 54" x 68"

3 yards Focus fabric for borders and block piecing 3/4 yard each of 3-5 fabrics for block piecing 1-1/4 yards for 2" sashing 1/4 yard posts 2 yards for inner border 5 yards backing 1 yard binding

Cutting:

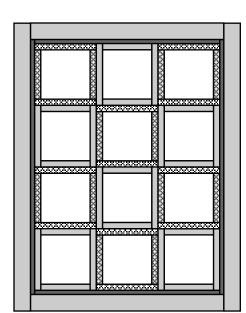
Borders: Cut 4 (4-1/2" x 2-1/2 yards).

Note: Cut borders before beginning block piecing.

Setting:

Sashing: Cut 31 (2-1/2" x 12-1/2") rectangles.

Posts: Čut 20 (2-1/2") squares.



Framed

Finished size: 55" x 70"

3 yards Focus fabric for borders and block piecing 3/4 yard each of 3-5 fabrics for block piecing 1-1/2 yards each of 2 different fabrics for frames 2 yards for inner border 5 yards backing 1 yard binding

Cutting:

Borders: Cut 4 (4-1/2" x 2-1/2 yards).

Note: Cut borders before beginning block piecing.

Setting:

Frame #1: Cut 12 (2" x 12-1/2") and 12 (2" x 15-1/2"). Frame #2: Cut 12 (2" x 12-1/2") and 12 (2" x 15-1/2").